



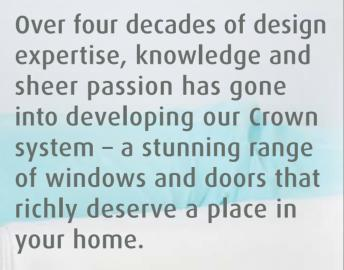
Windows & Doors

Only Monarch windows and doors wear the Crown.









Originality and attention to detail have long been the design hallmarks of our windows and doors and we're proud that many of our market leading designs have set the standards our industry now follows.

Monarch windows and doors are renowned throughout the country not just for their good looks, which are impressive enough, but also for their sheer strength and durability. For our customers this has always meant they could count on our windows and doors to keep them and their families warm, safe and secure. Our commitment to building on this reputation led to the development of our Crown system: inherently strong; outstandingly good looking; rigorously tested and designed to keep on performing year after year.

We designed our windows and doors as we would like them in our own homes, with slim, finely detailed frames that let in more light and are a pleasure to look at and use every day.

We believe that Crown is simply the best window and door system you could want for your home.

A ROCK SOLID INVESTMENT



the light

Crown windows can be made to replicate your existing windows or configure with a new arrangement of fixed and opening windows to create an individual look that is just perfect for your home.

Homeowners with Listed properties, or houses that fall inside Conservation Areas and Areas of Outstanding Natural Beauty, will often find their local planning authority is happy to approve the use of Crown windows and doors due to the super-slim frame design.

Whatever the size of your windows, Crown lets in all

Our Crown windows use 'True Dual-Colour' technology affording a palette of over 400 colours for the inside and outside of your windows, to blend or contrast with your home as you wish. The finish is a high performance, non-fading, hard and durable coating that is baked onto the frames. Being low maintenance, it needs only an occasional wipe down to stay looking as good as new.

Finally, your Crown windows can be finished with an inspiring array of Georgian, leaded, patterned or stained glass to highlight distinct aspects of your home, add character or control privacy.

Doors that last and make a lasting impression

The Monarch name is synonymous with the very best in door design and our latest Crown Entrance Doors, Double French Doors, Sliding Patio Doors and Sliding/Folding Doors are no exception.

We have used our design expertise to create a modern, classic and elegant door – made from the most durable and strong material, offering long-lasting and highly secure performance. We know there is no better door for your home and we know you'll love them as much as we do.

Crown Entrance Doors and Double French Doors close quietly on two discreet and minimally intrusive hinges, whilst our sliding patio doors glide easily on high-strength twin stainless steel rollers. All of our doors have the same highly insulated frames as Crown windows and, because they are made from the wonderfully strong material that is aluminium, they have little 'thermal movement', which is why they fit

tightly and snugly into their frames, ensuring there are no draughts and, from a security point of view, no vulnerable gaps.

Our 'True Dual-Colour' technology gives you a wide range of colour options for the inside and outside of your doors and this low-maintenance finish is just another reason why Crown is the perfect product for your home.

The difference that investing in Crown doors can make to your home is one you'll love and appreciate for years to come.





Strength and security behind distinctive style

Our single and double French entrance doors have been designed to fit anywhere in your home with 'front' and 'back' door options. Whichever you choose you can be assured that when you lock your doors they will secure your home every time.





High Security Shoo

BEAUTIFUL INSIDE AND OUT



otbolt



High Security Crown Door Including DUALSECURE Lock.

CROWN Sliding Doors

Best views and maximum light

Our Crown Sliding Patio Doors and Folding Sliding Doors are key to bringing together the inside of your home with the outside. Engineered for strength and stability, these wide opening doors with their strong yet slim frame design allow you enjoy the best views and maximum light to flood in.

We have designed both our sliding patio doors and folding sliding doors with a multipoint lock system with additional security features around the doors to ensure they deliver all round security.

Sliding patio doors can be made up as 2, 3 or 4 panes. For a bigger and wider prospect, consider the stunning vista you could create with our Sliding Folding Doors which have the option to extend with a number of extra panes – opening up a doorway or perhaps even a whole side of your home.

The Crown Sliding Folding Doors gives you a whole new outlook on life

Open up your home with an aluminium sliding/folding door. It's a great way to bring your living space and garden together, opening up wonderful new possibilities to make the most of your home.

Enjoy a summer barbecue, or just relax and enjoy the view. And then, as the nights draw in, the high levels of insulation and security will keep everything comfortable and safe indoors. Our versatile mixture of hinged and folding leaves is designed to give you perfect control over the way that you use the door.

Crown sliding folding doors all feature advanced technology combining the structural integrity of aluminium with a thermally enhancing polyamide, keeping you insulated from the elements.





A long working life and the greenest credentials

Designed and manufactured to high quality industry standards, Crown windows and doors won't warp, twist or swell and will never rot or rust. Whilst nothing is completely 'fit and forget', the maintenance required to keep your Crown windows and doors performing and looking as good as the day they were installed, is genuinely minimal.

The latest UK Building Regulations for windows and doors place high demands on thermal efficiency, which is why the integral thermal efficiency of the Crown system not only meets, but exceeds the required standard, saving you money on your energy costs every single day.

Aluminium is something of a wonder material which is why it is used in so many different ways. Once it has come to the end of its useful life it can be recycled again and again and again – in fact it can be re-used infinitely, which makes it one of the greenest building materials available.

The environmental case for aluminium

- 75% of all aluminium produced since the 1880s is still in use
- 70%-98% of aluminium used in today's buildings will eventually be recycled
- The fundamental properties of aluminium do not change after recycling – a unique property compared to other materials
- Primary source is Bauxite, one of the earth's most abundant natural resources
- Mined from resources close to the surface
- 50% of aluminium smelting from bauxite uses hydro-electric power.

Source: Council for Aluminium in Building Website, October 2008



Exceptional quality and good looks require exceptional security. Our windows and entrance doors meet crucial industry and police approval standards, to give you total peace of mind.



Security has always b of Monarch window a we understand that s of mind. This is why w high performance, m AS STANDARD into a and doors, which me crucial industry secu BS7950 for windows hinged entrance doo company will be satisystem fulfils the Polic Specification as 'Secu

Secure by design Locking security

en at the forefront d door design and curity equals peace e incorporated ltipoint locking of our windows t and exceed two ty standards – and PAS24 for s. Your insurance ied as our Crown Approved ed by Design'.



Our security features coupled with the inherent strength of aluminium makes Crown windows and doors a truly secure choice for your home. Your home is simply and effectively secured through high strength, multipoint locks engaged with one simple handle action and a central key.

Enhanced security features



Sliding patio doors have anti-lift devices to prevent the lifting and removal of the sliding panes, and interlocking stiles to restrict the doors from being prised apart. The locking mechanism consists of 6 centre hooks operating on a stainless steel faceplate providing strength and a long lasting finish. The lock contains an anti-slam device meaning that you are unable to inadvertently shut the door with the hooks in the "locked" position and cause damage to the faceplate.

The hinges on our entrance doors feature a unique interlocking action which coupled with the 3 hook locks operating in opposing directions, means that your door cannot be twisted from its frame. Once more the faceplate is stainless steel. The centre latch combines with a "snib" function to allow you to close the door behind you without locking yourself out when using lever/pad handles.

Our unique "Dualsecure" locking system (Patent Pending) also includes a 5 Lever security "lock out" function to deadlock the lock independently of the cylinder. This additional feature restricts the movement of all locking parts and provides you with exceptional levels of security. To ensure easy egress in case of emergency, such as fire, we provide this deadlock function with an easy to use thumbturn option on the inside meaning you do not need to keep additional keys and can exit quickly and safely should you need to. To ensure we provide the very best in weathering, the outside escutcheon for the deadlock has an ingenious internal shutter system which restricts air flow meaning that your additional lock is draft free.

When combined with our high security cylinder (which complies with BS1303 as required by many insurers) this combination can also meet the stringent requirements of BS8621 & BS10621. For additional peace of mind extra shootbolts can be fitted that extend into the frame at the top and bottom of the door.

All these features offer you the most comprehensively secure window and door system to make your home safe.

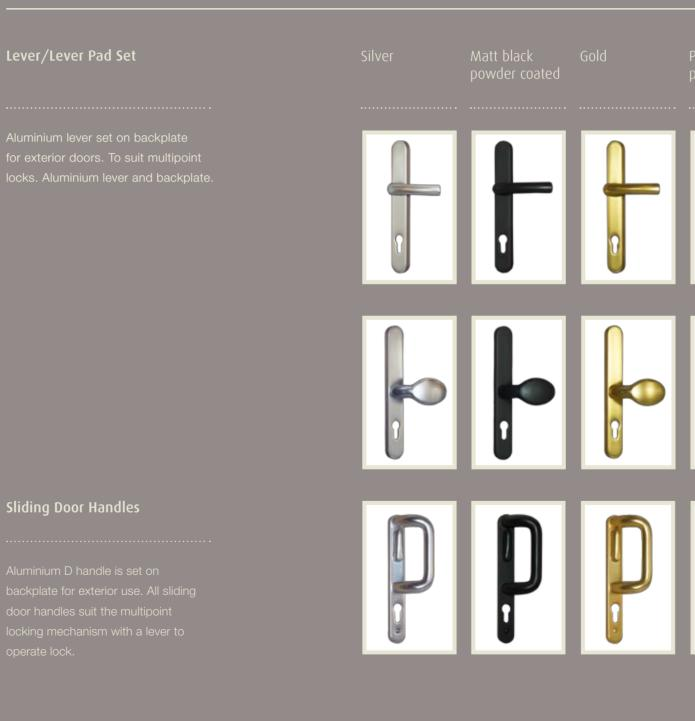


Crown hardware fits with anyones personal living or furniture style

Styling is all about taking care of the details, and the handles of your windows and doors have been as carefully thought through as every other aspect of the Crown system.

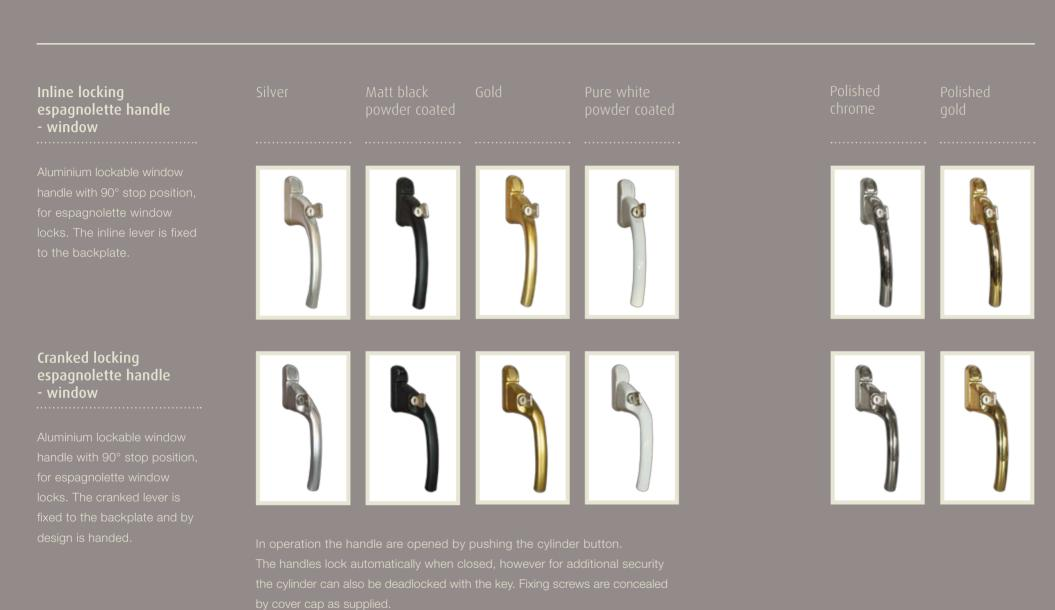
Designed and manufactured for us, by one of Europe's leading brand of door and window handles, we offer an extensive and imaginative range of handle colours to complement or contrast with the frame colour you choose and, crucially, all of our handles are colour matched so your windows will always match your doors – we know it's only a small thing, but we believe it's this attention to detail that really counts.

Hardware





Hardware cont'd



Range and finishes

As well as our 'standard' range, we have a wonderful collection of over 400 colours you could consider. From neutral tones to metallic finishes, you can opt for the same colour throughout, or choose different colours for the inside and outside of your window and door frames to create the perfect, individual and stylish look.

Our range of 'Good Care' leaflets will help you to maintain your windows and doors and includes specific guidance for 'hard use' areas such as coastal locations please ask for a copy.



Whatever your colour preference, you will enjoy the benefits of one of the most durable finishes available for windows and doors for 25 years or more. The low maintenance of our window and door finish means it will need only an occasional wipe down with soapy water to keep it looking as good as new.

Our 'standard' colours are Hipca White, Jet Black, Van Dyke Brown or Internal White/External Black.

Accreditations

Crown windows and doors have been developed by Sapa Building Systems who are part of the worldwide Sapa Group with over 13,000 employees in 30 countries.

We have spent 50 years this year, researching and developing our window and door systems. Our passion and commitment for exceptional quality is assured through the many professional accreditations, certificates and licences that we have been awarded and is your guarantee of the finest windows and doors.









BS 7950

BS 4873 PAS 23-1 Licence No. KM74141 Licence No. KM74159 Licence No. KM90215





PAS 24-1 Licence No. KM90215 Licence No. FM0114

BM TRADA








inium Wir BS 4873

Doorsets PAS 23 & 24 BS7950 & BS4873

BS 4873 Certificate Number 044 Certificate Number 034 Certificate Number 001

Window Energy Rating





Crown windows achieve the highest Window **Energy Ratings**



Crown windows and doors have evolved over many years and continues today to ensure we offer the ultimate in high performance products. Whilst all the details in this brochure were correct at the time of printing, there may have since been changes to our products. We therefore recommend that you check carefully with your installer to ensure you are completely happy with every aspect of your order.

Our policy is one of continuous development and consequently we reserve the right to vary the products and their performance specification shown in this literature without notice.

Sapa Building Systems Limited

Tewkesbury Business Park, Severn Drive, Tewkesbury, Gloucestershire GL20 8TX T: 01684 853500 F: 01684 851850 E: info.buildingsystems.uk@sapagroup.com www.sapabuildingsystems.co.uk CWC046 0411



Uniclass L41305/6			
CI/SfB			
	(31.4)	Xh4	

